



**RAIN WANDS™** 




















HAND HELD WATERING TOOLS





DHAMM

#### Revolver™

- Nine Spray Patterns
- · Quick-click Pattern Changing
- Heavy Duty Construction
- · Carded and Displays see display section on pg. 35

### Pistol™

- Variable Spray Patterns
- · Heavy Duty Metal
- Ergonomic, Insulated Grip
- · Carded and Displays

# AAAAAA



- Hot Water Rated to 160°F @100psi
- Variable Spray Patterns
- · Hose Threads for **Optional Attachments**
- Heavy Duty Construction
- Thermal, Insulated Grip available carded • yellow only







# One Touch<sup>™</sup> Shower & Stream<sup>™</sup>

- Thumb Controlled Valve
- Shower or Stream Pattern
- Heavy Duty Metal w/Ergonomic Design
- Carded and Displays see display section on pg. 35









# COLORSTORM<sup>™</sup> SPRINKLERS

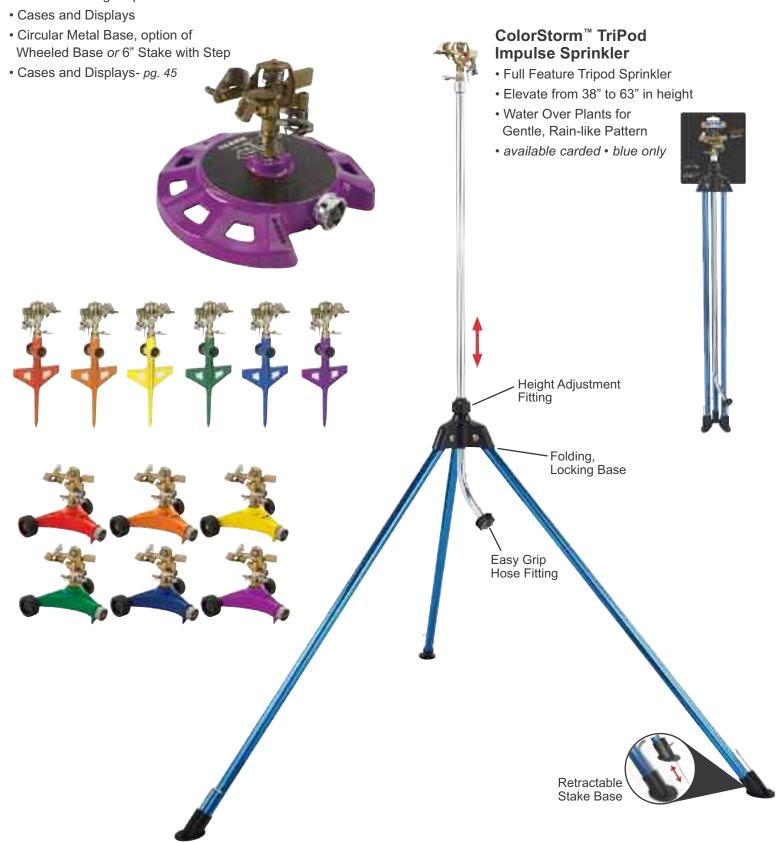
· Compatible with Low Water Pressure

· Cases and Displays- pg. 45



# **ColorStorm™ Impulse Sprinkler**

- Durable Metal
- All Brass Sprinkler Head
- Variable Settings- up to 82' diameter







#### **ColorStorm**<sup>™</sup> Premium Soaker Hose

- · Conveniently Water Gardens and Beds
- Evenly Water from Beginning to End of Hose
- Thicker Wall Reduces "Geyser Effect"
- Brass Fittings
- Available in 25' or 50' lengths
- Made in U.S.A. from Recycled Material



# **ColorStorm**<sup>™</sup> Soaker Ring

• Redesigned & More Versatile

• Conveniently Water Trees, Shrubs, Plants

• Evenly Waters throughout Hose Length

• Available: 5' or 10' Lengths

• Made in U.S.A. from Recycled Material



# **ColorStorm™ Standard Soaker Hose**

- Conveniently Water Gardens and Beds
- Evenly Water from Beginning to End of Hose
- Thick Wall for even soaking
- Brass Fittings
- Available in 25' or 50' lengths
- Made in U.S.A. from Recycled Material

# **Easy Clean™ Filter**

- · Use at Spigot or Hose End
- Capture Nozzle Plugging Debris





# **Garden Gard™ Hose Guide & More**

- Guides Hose Around Flowers, Shrubs, & Sharp Corners
- Pulling Hose is Easy with Spinning Post Design
- Quick Mowing with Removable Post Design
- Lifetime Guarantee

Made in U.S.A.



# **ColorStorm**<sup>™</sup> Water Timer

- Mechanical Water Timer
- Turns Water Off Automatically
- Up to 120 Minutes Run Time
- Carded and Displays see display section on pg. 45





COLORPOINT™ CUTTING TOOLS





**ColorPoint**<sup>™</sup> Bypass PRO<sup>™</sup> Pruner

- · Reinforced Stainless Steel Blade
- Designed for Pruning Woody Stems 1/2"
- Blade Adjustment Gear
- Carded or Displays see display section on pg. 35



Shipper/Display Box options

- Bypass PRO Pruner
- Compact Pruner
- Compact Shear
- Bypass Pruner



## **Cutting Tool Holster**

- Breathable Mesh Pocket
- · Easily Attaches to Pocket or Belt
- Safely Keeps Cutting Tools Close

**ColorPoint**<sup>™</sup>

• 3" Precision Blade

• Fits Most Smaller Cutting Tools







# Drammatic<sub>®</sub> Organic<sub>™</sub> Premium Fertilizer 4-4-1

- Natural Fertilizer
- Kelp and Chilean Nitrate Formula
- Quarts and Gallons
- Cases








**WATERING CANS** 





HOSE END ACCESSORIES





Original professional nozzle. Crafted of cast aluminum and brass. Gentle, full flow at 11.1 gpm\*



Crafted of cast aluminum and brass. Narrow pattern for containers/baskets or low pressure systems. Flow at 7gpm\*



Professional's lightweight alternative to the 400AL. ABS plastic & aluminum. Gentle, full flow at 11.1 gpm\*




Softest full flow available. Water plugs or seedlings. ABS plastic & stainless steel with over 1000 micro-holes. Medium pattern with flow at 8 gpm\*



Soft full flow watering- great when other nozzles have too much flow. ABS plastic & stainless steel with 750 holes create a soft shower at 8 gpm\*



Professional's lightweight alternative to 170AL. ABS plastic & aluminum. Narrow pattern for containers/baskets, or low pressure. Flow at 7 gpm\*



Water fragile plants, seedlings, or cuttings. Produces an extra fine, hollow "cone mist pattern" at 1/2 gpm\*



Mist delicate seedlings, raise humidity around wilting plants. Three mist jets create a conical pattern at 1 gpm\*



9-Pattern spray head for multiple watering functions. For use on any extension handle.

#### 12380 ADJUSTABLE NOZZLE






Solid brass adjustable nozzle. Traditional styling with twist barrel to adjust water from fan to cone to powerful stream.

Great cleanup nozzle.

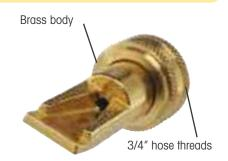
#### 22310 JET WASH NOZZLE





Solid brass nozzle creates powerful stream. Great cleanup nozzle.

#### 22311 SWEEPER NOZZLE





Solid brass nozzle creates powerful, broom-like pattern. Great cleanup nozzle.

#### 13825 BRASS HOSE SWIVEL





Brass swivel works under pressure & allows hose-end accessories to turn independently of hose. Commercial duty for every watering need.

#### 12353 BRASS SHUT-OFF





The Brass shut-off offers unmatched durability & full flow. Designed with replaceable internal components and a 1/2" ball opening, assembled in USA of U.S. & foreign components

#### 22373 ALUMINUM SHUT-OFF





The Aluminum shut-off offers unmatched durability in light-weight, fatigue-reducing aluminum. Same internal components as the 300 Brass. assembled in USA of U.S. & foreign components

#### 22318 PLASTIC SHUT-OFF



Lightweight valve made of durable ABS plastic for everyday use. Larger valve opening & higher flow than comparable valves.

#### **22732 SHUT-OFF**



Ultra heavy duty, lightweight valve with 5/8" ball opening for full water flow. Designed for all day use.

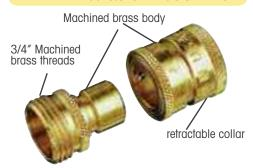
#### 12351 TWIN SHUT-OFF





Water two places at one time. Durable, lightweight ABS body & handles with 3/4" male and female hose thread.

#### 22729 BRASS QUICK DISCONNECT





Heavy duty brass quick disconnect. No more turning! Pull collar back to quickly connect or disconnect accessories

#### 22728 QUICK CHANGE SYSTEM





Eliminates the hassle of connecting disconnecting hose-end accessories. Set of 4; 1 hose, 3 tool adaptors stay in accessories for quick connections.

#### **HOSE END MENDER SETS**





Nickel plated brass w/metal clamps for 5/8" ColorStorm™ hose. Available as Male, Female, or #22312 Male/Female combo set.


#### 22314 HOSE SPLICE SET





Nickel plated brass w/metal clamps for 5/8" ColorStorm™ hose. Leakproof & re-useable.

#### 12625 HOSE PROTECTOR





Quickly connects between faucet and hose to save hose ends from stress & strain. Prevents hose-end kinking & damage to couplings.

# HANDI-REACH" OF HANGING BASKET HANDLE



12340 REPLACEMENT WASHERS



Siph at a part cen poly light

Siphon dilutes mixtures at approx. ratio of 20 parts water: 1 part concentrated solution. Filled polypropylene body for lightweight durability.

170PL Nozzle included.



Leak-free garden hose connections. EPDM rubber, for flexibility and durability. Pack of 12.

Eliminate stretching & stooping associated with hand watering. Compatible with any Dramm nozzle. Multiple lengths available.

- 90° Bend Waters Hard-To-Reach Hanging Baskets Easily
- Compatible with 170
   Water Breakers for Basket Watering

HOSE END ACCESSORIES





















## **DISPLAYS**





Carded Hose-End Accessories containing:
4: 1000PL, 4: RainSelect Nozzle, 4: 750PL, 4: 400AL, 4: 400DC,
4: 400PL, 4: 170AL, 4: 170PL, 6: Seedling Nozzle, 6: Fogg-It
Nozzle, 6: Jet Wash, 6: Sweeper, 6: QAV Shut-Off, 6: Heavy Plastic
Shut-Off, 6: Aluminum Shut-Off, 6: Brass Shut-Off, 6: Twin Shut-Off,
6: Adjustable Nozzle, 6: Hose Protector, 6: Washers, 4: Quick-Change, 6: Male Hose Mender, 6: Female Hose Mender, 6: Hose
Swivel, 4: Syphonject<sup>TM</sup>



## ADD DRAMM to YOUR PLAN

## Make Dramm part of your store set

- All Dramm items available for peghook display
- Merchandising accessories available.
   Call for availability and minimum purchase requirements
- Contact your Dramm Representative for assistance in planning your in-store display



Small Spaces 2 foot Store Set



 $\mathsf{Drammatic}_{\tiny{\textcircled{\tiny{\$}}}} \; \mathsf{organic}_{\tiny{\texttt{TM}}} \; \mathsf{Endcap}$ 





Plan-O-Grams & Small Space Gardening





John Peter Dramm 1932–1978 Business graduate, self-taught engineer. Designed & produced the machines to produce the products









Kurt W. Dramm 1938–2023 Horticulturist, salesman, Chairman of the Board. President from 1978-2013



Hans Dramm, & Heidi Dramm Becker from Marlene & Kurt Dramm 2013

## 

PO Box 1960 Manitowoc, WI U.S.A. 54221-1960 • 920.684.0227